

Direct Imaging Discovery of a Young Brown Dwarf Companion to an A2V Star

Kevin Wagner^{1,2,9}, Dániel Apai^{1,2,3}, Markus Kasper⁴, Melissa McClure⁵, Massimo Robberto⁶, and Thayne Currie^{7,8}

Steward Observatory, University of Arizona, USA; kwagner@as.arizona.edu ²NASA NEXSS Earths in Other Solar Systems Team, USA

³ Lunar and Planetary Laboratory, University of Arizona, USA

European Southern Observatory, Germany

⁵ University of Amsterdam, The Netherlands

Space Telescope Science Institute, USA

⁷ Subaru Telescope/National Astronomical Observatory of Japan, Japan

NASA Ames Research Center, USA

Received 2020 August 27; revised 2020 September 17; accepted 2020 September 17; published 2020 October 7

Abstract

We present the discovery and spectroscopy of HIP 75056Ab, a companion directly imaged at a very small separation of 0."125 to an A2V star in the Scorpius-Centaurus OB2 association. Our observations utilized Very Large Telescope/Spectro-Polarimetric High-contrast Exoplanet Research Experiment between 2015 and 2019, enabling low-resolution spectroscopy (0.95–1.65 μ m), dual-band imaging (2.1–2.25 μ m), and relative astrometry over a four-year baseline. HIP 75056Ab is consistent with spectral types in the range of M6-L2 and $T_{\rm eff} \sim 2000-2600$ K. A comparison of the companion's brightness to evolutionary tracks suggests a mass of \sim 20–30 M_{Jup} . The astrometric measurements are consistent with an orbital semimajor axis of \sim 15–45 au and an inclination close to face-on ($i \leq 35^{\circ}$). In this range of mass and orbital separation, HIP 75056Ab is likely at the low-mass end of the distribution of companions formed via disk instability, although a formation of the companion via core accretion cannot be excluded. The orbital constraints are consistent with the modest eccentricity values predicted by disk instability, a scenario that can be confirmed by further astrometric monitoring. HIP 75056Ab may be utilized as a low-mass atmospheric comparison to older, higher-mass brown dwarfs, and also to young giant planets. Finally, the detection of HIP 75056Ab at 0".125 represents a milestone in detecting low-mass companions at separations corresponding to the habitable zones of nearby Sun-like stars.

Unified Astronomy Thesaurus concepts: Brown dwarfs (185); Direct imaging (387); Exoplanets (498)

1. Introduction

Dozens of exoplanets and substellar companions have been directly imaged on orbits of \sim 10–100 au around nearby young stars (e.g., Bowler 2016; Nielsen et al. 2019; Vigan et al. 2020). These planets and brown dwarf companions are among the youngest known (e.g., Macintosh et al. 2015; Meshkat et al. 2015; Keppler et al. 2018; Bohn et al. 2020a). Given their combination of mass and age, and also that their orbits and atmospheres can be readily characterized, directly imaged planets constitute important targets for studies of planet formation and planetary atmospheres. Future exoplanet imaging missions may also probe the habitable zones of Sun-like stars, as an Earth-analog planet at 10 pc would appear at resolvable separations of $\sim 0.^{"}1$.

At masses of $\leq 10 M_{Jup}$, most directly imaged planets represent the high-mass tail of planets formed via core accretion (e.g., Kratter et al. 2010; Nielsen et al. 2019; Wagner et al. 2019). Meanwhile, more massive objects ($\geq 10-20 M_{Jup}$) are likely formed predominantly via gravitational disk instability (e.g., Boss 1997; Forgan et al. 2018). Low-mass objects (i.e., giant planets) formed by this process are likely rare, as the conditions required to trigger such instabilities require the presence of a significant amount of mass at the time of formation, which typically leads to the formation of a higher-mass brown dwarf or binary star (Kratter et al. 2010; Forgan et al. 2018). While some objects formed by either mechanism can occupy overlapping ranges of mass and semimajor axis distributions, these populations may display

Directly imaged planets also provide some of the best available constraints on exoplanetary emission spectra and planetary atmospheres. Many directly imaged planets appear to be much redder than field objects of similar temperatures, indicating a significant cloud cover or a large amount of photospheric dust (e.g., Currie et al. 2011; Madhusudhan et al. 2011: Skemer et al. 2011: Bowler et al. 2017). Disequilibrium chemistry also likely influences the observed features in the spectra of directly imaged planets (e.g., Skemer et al. 2012). Ultimately, a large body of observed exoplanet spectrasimilar to the libraries of brown dwarf spectra with largely overlapping physical characteristics (e.g., Manjavacas et al. 2019)—will enable a detailed understanding of their atmospheres as a function of mass, temperature, density, metallicity, age, and formation mechanism.

HIP 75056A is a \sim 12 Myr old A2V star in the Upper-Centaurus-Lupus subgroup of the nearby Scorpius-Centaurus OB2 association (de Zeeuw et al. 1999; Pecaut & Mamajek 2016; Gagné et al. 2018). The primary star is orbited by a low-mass $\sim 0.3 M_{\odot}$ star at an angular separation of 5."2 (Kouwenhoven et al. 2007), or a projected separation of \sim 650 au at the system's distance of 126 ± 2 pc (Gaia Collaboration et al. 2018). We observed HIP 75056A as the 25th target in our Scorpion Planet Survey (PI: D. Apai), which aims to establish

further differences, such as in their eccentricity distributions (Bowler et al. 2020) and in their atmospheric properties (e.g., Spiegel & Burrows 2012). These properties can now be measured with direct imaging, enabling probabilistic constraints on a companion's formation mechanism to be established (e.g., Wagner et al. 2019).

⁹ NASA Hubble/Sagan Fellow.




Figure 1. SPHERE images of HIP 75056Ab from 2015 (top row) and 2019 (bottom row) processed with KLIP. The source is clearly detected at each end of the (1–2.25 μ m) bandpass at a separation of ~0.^{*n*}/155 (0.^{*n*}/125 in 2019). The object's motion with respect to HIP 75056A is consistent with orbital motion for a semimajor axis of *a* ~ 15–45 au and is inconsistent with the expected motion of a background star. In the *K*1-band images, the relative positional change of the object labeled "bg" illustrates the proper motion of HIP 75056.

the frequency of wide-orbit giant planets, and also to reveal new directly imaged companions to be utilized in future studies of giant planet formation and exoplanetary atmospheres (K. Wagner et al., in preparation). Here, we report the discovery of a substellar companion around HIP 75056A at a very small angular separation of 0."125. We present an initial characterization of the companion's physical properties, and discuss the significance of its discovery.

2. Observations and Data Reduction

We observed HIP 75056A on 2015 June 19 and 2019 June 29 with the Spectro-Polarimetric High-contrast Exoplanet Research Experiment (SPHERE; Beuzit et al. 2019) on the Very Large Telescope (VLT). We utilized the IRDIFS_Ext mode, which uses the Infrared Dual-band Imager and Spectrograph (IRDIS; Vigan et al. 2012) with the K1K2 filter combination (2.11, 2.25 μ m), simultaneously with the Integral Field Spectrograph (IFS; Claudi et al. 2008) in the Y- to Hbands $(0.95-1.65 \,\mu\text{m})$. Our observations utilized the N_ALC_YJH_S coronagraph, which enables observations at very small angular separations from the obscured star with ~90% transmission at ~0."125–0."15 (SPHERE User Manual, v15).¹⁰ On 2015 June 19, we obtained \sim 21 minutes of observations (with detector integration times of 16 and 32 s for IRDIS and IFS, respectively) covering $\sim 14^{\circ}$ of field rotation with average seeing of 1."0. On 2019 June 29, we obtained ~ 28 minutes of observations (with 50% shorter detector integration times) and covering a larger $\sim 40^{\circ}$ of field rotation with slightly poorer average seeing of 1."2.

We reduced the data utilizing our previously developed SPHERE pipelines (see Kasper et al. 2015; Apai et al. 2016; Wagner et al. 2018a; Gibbs et al. 2019), which we briefly describe here. We followed standard data reduction steps including dark subtraction, bad pixel correction from the mean of the surrounding pixels, flat-field division, distortion correction (Maire et al. 2016), and star-centering. For the 2015 data

set, we corrected the derotation angle for the time synchronization error between SPHERE and VLT's internal clocks following Maire et al. (2016). These steps were followed by simulated point-source injections in a copy of the data set for subsequent sensitivity analyses (see Section 3.4).

We identified and removed bad frames via calculating the cross-correlation function of each image with respect to the median, and removed those with a cross-correlation value less than 0.85 for the IRDIS data and 0.95 for the IFS data. To remove remaining variations in the background we subtracted the mode of each column and row and then subtracted a 13 pixel median-smoothed version (nine pixels for the IFS images) of each image from itself. We modeled and subtracted the point-spread function (PSF) of HIP 75056A with classical angular differential imaging (ADI; Marois et al. 2006) and projection onto eigenimages via Karhunen–Loève Image Processing (KLIP; Soummer et al. 2012), where we have specifically utilized the adaptation in Apai et al. (2016). Finally, we combined the images using the noise weighting approach in Bottom et al. (2017).

For the IRDIS data, we modeled the PSF with KLIP using the first two eigenvectors and eigenimages in an annulus from 5 to 35 pixels (0."06–0."43) and no angular rotation criteria. For the IFS data, we first reduced the images with KLIP by generating a PSF basis from the images within the same wavelength (i.e., angular differential imaging mode, or ADI-KLIP) with two eigenvectors in four annular segments (of 90° azimuthal width and from 7 to 50 pixels, or 0."05-0."37), and with a minimum angular rotation criteria of 0.5 λ/D at 0.178, or $\sim 8^{\circ}$. We then processed the images a second time with KLIP in spectral differential imaging mode (SDI-KLIP), which utilizes the 39 spectral channels within an individual exposure as the PSF basis. We used four eigenvectors and images in the same region and with a minimum spectral magnification criteria of 1.5 λ/D at 0."18, or about four spectral channels separation from the target channel.

¹⁰ https://www.eso.org/sci/facilities/paranal/instruments/sphere

THE ASTROPHYSICAL JOURNAL LETTERS, 902:L6 (7pp), 2020 October 10

Table 1Properties of HIP 75056		
Parameter	Value	References
	HIP 75056A	
Mass	${\sim}1.92M_{\odot}$	1
Age	$\sim 12 \mathrm{Myr}$	2
Distance	$126 \pm 2 \text{ pc}$	3
J	7.38 ± 0.02	4
Н	7.35 ± 0.04	4
Κ	7.30 ± 0.03	4
P.M. R.A.	$-22.26 \pm 0.12 \mathrm{\ mas\ yr^{-1}}$	3
P.M. decl.	$-26.02 \pm 0.10 \text{ mas yr}^{-1}$	3
	HIP 75056B	
Mass	$\sim 0.3 \ M_{\odot}$	1
q	~ 0.156	1
$\rho(2000)$	5."19	1
$\theta(2000)$	35°	1
$\rho(2015)$	5.19 ± 0.003	This work
<i>θ</i> (2015)	33.9 ± 0.2	This work
Р	$8000 \pm 300 \text{ yr}$	This work
	HIP 75056Ab	
Parameter	Value	Uncertainty
ΔJ	7.30	0.25
ΔH	7.15	0.25
$\Delta K1$	6.80	0.10
$\Delta K2$	6.75	0.10
М	$25 M_{Jup}$	$5 M_{Jup}$
q	0.012	0.002
R	$2 R_{Jup}$	$0.5 R_{Jup}$
$T_{\rm eff}$	2300 K	300 K
SpT	M6-L2	
$\log(L/L_{\odot})$	-2.83	0.07
ρ(2015)	0″150	0."006
$\rho(2019)$	0."125	0."006
$\theta(2015)$	118°5	1°3
$\theta(2019)$	149°.6	1°3
a	30 au	15 au
e	0.5	0.2
i	23°	11°
P	130 yr	90 yr
		,

Note. The mass, radius, and temperature of HIP 75056Ab were estimated from a comparison of the photometric measurements to the Baraffe et al. (2003) evolutionary tracks, while its luminosity was estimated based on the conversions in Golimowski et al. (2004) and Todorov et al. (2010). References. (1) Kouwenhoven et al. (2005), (2) Pecaut & Mamajek (2016), (3) Gaia Collaboration et al. (2018), (4) Cutri et al. (2003).

3. Results

The images of HIP 75056A are shown in Figure 1. A companion candidate is clearly identified to the SE of HIP 75056A at a projected separation of ~ 0.15 (0.125 in 2019). Between 2015 and 2019, the candidate moves around the star to the southwest, which is in the same direction as the proper motion of HIP 75056 (Gaia Collaboration et al. 2018). A background star, which follows the expected relative motion track to the northeast, is also identifiable in the IRDIS K1 images (labeled as "bg" in the images). Two other background stars with similar relative motions are also present in the fullframe image, as well as HIP 75056B in 2015 (see Section 3.4 and Table 1).

3.1. Astrometry

The astrometric measurements of HIP 75056Ab display a significant amount of orbital motion ($\sim 10\%$ of a 45 yr orbit; see Table 1 and Figure 2). Given the large amount of orbital motion, we conservatively estimate the astrometric uncertainties as ± 0.5 pixel, or ± 0.000 , and note that these could be overestimated by a factor of ~ 2 (a complete breakdown of the astrometric error budget for SPHERE can be found in Wagner et al. 2018a). Over the four-year baseline, we measure a positional shift of $\Delta \rho = 0.025 \pm 0.008$ and $\Delta \theta = 31^{\circ}.4 \pm 1^{\circ}.8$, which is consistent with an orbital period of ≥ 40 yr. To place preliminary constraints on the orbital parameters of HIP 75056Ab, we utilized the OFTI method (Blunt et al. 2017) in the orbitize! package (Blunt et al. 2020). We generated 10,000 sample orbits consistent with the astrometric data and found average orbital parameters of $a = 30 \pm 15$ au, $e = 0.5 \pm 0.2$, and $i = 23^{\circ} \pm 11^{\circ}$. The largest semimajor axis would suggest a period of \sim 220 yr.

With only two data points available, the posterior orbital parameters have significant uncertainties, and are subject to complex degeneracies (e.g., between the inclination, eccentricity, and semimajor axis). For longer period orbits, to observe such a significant change in position angle ($\sim 30^{\circ}$) over four years would require the companion to be currently near periastron on an eccentric orbit. The latter scenario is less likely because such a companion would spend the majority of its time at wider separations. With a third epoch observation, these orbital parameters can be significantly improved. With only two epochs available, we caution that this preliminary orbital fit may also be biased by systematics.

3.2. Mass Estimates

We converted the photometric measurements, age, and distance into mass estimates via the evolutionary grids of Baraffe et al. (2003) following the methodology in Wagner et al. (2019). We converted the J-, H-, and K-band photometry separately into mass estimates, and computed the combined mass probability distribution as the product of the individual distributions. We assumed that the star's K1 magnitude is equivalent to its K-band magnitude, and also assumed an age of 12 Myr and a 1σ age uncertainty of ± 5 Myr based on the star's position and the age gradient map in Pecaut & Mamajek (2016). The results are consistent with a companion mass of \sim 20–30 $M_{\rm Jup}$. Figure 2 illustrates the range of plausible masses and the relative contributions of the photometric bands to the combined probability distribution. The mass range derived from the J-band photometry is consistent with somewhat higher masses ($\leq 50 M_{Jup}$), while the *H*-and *K*-band photometry suggest that the companion's mass is $\lesssim 30 M_{Jup}$. Because the majority of the mass range is above the deuterium burning limit, the assumption of a high initial planetary entropy does not significantly affect the mass estimates (e.g., Mordasini et al. 2017; Marleau et al. 2019). We also verified that the atmospheric dust content does not affect the mass estimates by utilizing the model grids of Chabrier et al. (2000), which produced nearly identical results.

3.3. Spectroscopy

For the IFS data, we measured the spectrum and uncertainties of HIP 75056Ab using the mean and standard deviation of aperture photometric measurements corrected by the forward-

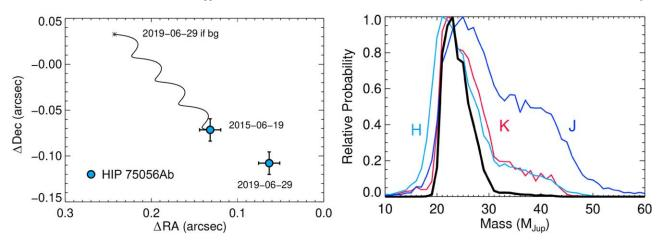


Figure 2. Left panel: astrometric measurements for HIP 75056Ab. The expected background track is shown in the black curve. HIP 75056Ab moves in the opposite direction of the background, i.e., in the direction of HIP 75056. The remaining motion is consistent with orbital motion of a companion with a semimajor axis of $a = 30 \pm 15$ au. Uncertainties are displayed as 2σ (1 pixel) for clarity. Right panel: mass estimates for HIP 75056Ab. The combined probability distribution from the three photometric bands is shown in the black curve.

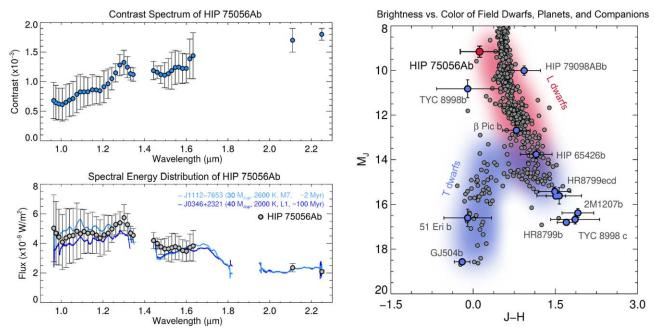


Figure 3. Left panels: contrast spectrum of HIP 75056Ab with respect to HIP 75056A and spectral energy distribution of HIP 75056Ab. Spectra of young brown dwarfs from Manjavacas et al. (2020) are shown in blue and light blue for comparison. Right panel: color-magnitude diagram of directly imaged planets and field brown dwarfs (gray points). HIP 75056Ab is consistent with a spectral type of M6–L2 and a temperature of 2300 ± 300 K. Notably, HIP 75056Ab is among the youngest and least massive known companions near the *M/L* transition.

modeled spectrum of the star from both ADI-KLIP and ADI +SDI-KLIP for each night (i.e., the mean and standard deviation of four spectra). The synthetic sources were injected at the same separation as HIP 75056Ab, with 8×10^{-4} contrast with respect to HIP 75056Ab. For IRDIS, we measured the brightness and position by injecting a negative PSF of the star at the position of the companion. This method provides robust results in the presence of significant self-subtraction and oversubtraction due to ADI. We iterated upon the source's brightness and location, and adopted the parameters that minimized the squared residuals in the final image. The results are shown in Table 1 and Figure 3. We estimated the protometric uncertainties as the standard deviation of the brightness of positive sources injected at the same separation

and brightness as HIP 75056Ab and at $\Delta PA = -90^{\circ}$, 90° , and 180° .

The spectrum of HIP 75056Ab shows a consistent trend of increasing contrast (compared to HIP 75056A) with wavelength. We converted this contrast spectrum into physical flux units by multiplying by a synthetic T = 7500 K, $R = 1.9 R_{\odot}$ spectrum (Kurucz 1979) scaled to the distance of HIP 75056, which we selected to match the stellar photometry available from 2MASS (Cutri et al. 2003). We visually compared the spectrum to those of young brown dwarfs in Manjavacas et al. (2020). J1112–7653 and J0346+2321 were chosen among the objects within this library as the two whose spectra appeared most similar to that of HIP 75056Ab. Other spectra within the sample are consistent with the observed *Y*- to *H*-band spectrum of HIP 75056Ab, but are inconsistent with the full *Y*- to *K*-band spectrum. These objects have spectral types of M7 and L1,

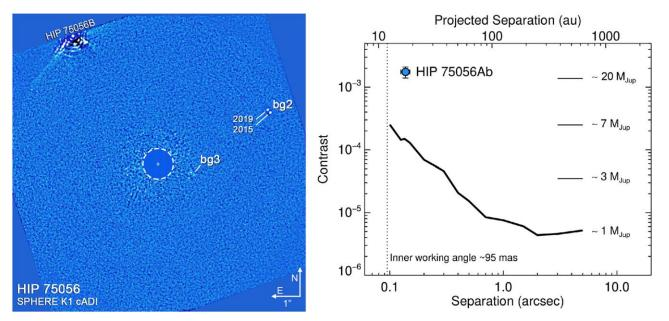


Figure 4. Left panel: full-frame IRDIS K1 image processed with cADI. Right panel: sensitivity of the 2019 IRDIS K1 data processed with KLIP. The average 5σ sensitivity estimated from simulated planet injections is shown in the black curve, while the horizontal lines show the corresponding mass estimates from the Baraffe et al. (2003) models.

respectively. As the (normalized) spectra of these objects bracket that of HIP 75056Ab, we estimate a most likely spectral type within the range of M8–L0, and conservatively within the range of M6–L2. Similarly, we estimate that HIP 75056Ab has an effective temperature of $\sim 2300 \pm 300$ K. These are consistent with the evolutionary tracks of Baraffe et al. (2003) and Allard et al. (2012) for a $\sim 20-30$ M_{Jup} and $\sim 10-20$ Myr old companion.

We also compared the object's brightness and colors to those of field brown dwarfs with known distances (Dupuy & Kraus 2013; Winters et al. 2015) and directly imaged planets (Chauvin et al. 2005; Marois et al. 2008, 2010; Lagrange et al. 2010; Kuzuhara et al. 2013; Macintosh et al. 2015; Chauvin et al. 2017; Janson et al. 2019; Bohn et al. 2020a, 2020b). Consistent with the above findings, HIP 75056Ab is positioned in the *J* versus J - H color-magnitude diagram near the *M/L* transition. As one of few known young and low-mass companions near the *M/L* transition, HIP 75056Ab is potentially useful for comparative atmospheric studies (e.g., Sing et al. 2016; Madhusudhan 2019). HIP 75056Ab appears relatively blue among other *M/L*-transition objects. Notably, TYC 8998b—another low-mass companion to a Sco-Cen star —is also relatively blue.

3.4. Sensitivity Analysis

We computed the image sensitivity as a function of angular separation from HIP 75056A using simulated point-source injection and retrieval tests. We utilized the IRDIS *K*1 image from 2019, which reaches the deepest sensitivity in terms of planetary masses. We measured the signal-to-noise ratio (S/N) using non-overlapping apertures of λ/D diameter, with the starting aperture centered on the position of the injected source, and using the definition of S/N in Mawet et al. (2014). We excluded a 12 × 12 pixel region centered on HIP 75056Ab, which would otherwise bias the S/N estimation. We utilized the off-axis PSF of the stars, normalized by the neutral density filter transmission, coronagraph transmission, and difference in

exposure time. We converted contrast sensitivities to mass estimates following Section 3.2. The results are shown in Figure 4. At the separation of HIP 75056Ab (~0".13), our observations are sensitive to contrasts of ~2–3 × 10⁻⁴, corresponding to masses of ~7–8 M_{Jup} . At twice the companion's separation, our observations are sensitive to contrasts of ~3–4 × 10⁻⁵, or masses of ~2–4 M_{Jup} . Our observations reach a minimum in contrast sensitivity of ~4–5 × 10⁻⁶ at separations of $\gtrsim 2"$, or masses of ~1 M_{Jup} . We note that orbits exterior to ~1".5 may be unstable due to the effects of HIP 75056B, if the binary is on a nearly face-on and circular orbit (Holman & Wiegert 1999).

4. Discussion

The discovery of HIP 75056Ab is interesting in two important contexts: (1) providing a template of low surface gravity atmospheres at the M/L transition for spectroscopic studies compared to higher-mass field brown dwarfs and lowermass giant planets; and (2) establishing the formation mechanism of the companion, which, based on its mass and currently known orbital properties, could be one of the few relatively low-mass companions formed via disk instability (e.g., Boss 1997; Kratter et al. 2010; Forgan et al. 2018). On the other hand, HIP 75056Ab may represent the high-mass end of the distribution of planets formed via core accretion (e.g., Pollack et al. 1996; Mordasini et al. 2012; Schlaufman 2018; Wagner et al. 2019). Establishing the formation mechanism of the companion will also aid in establishing a framework of atmospheric properties for companions formed via different processes.

4.1. Spectral Analysis

The spectrum of HIP 75056Ab is similar to that of young brown dwarfs with spectral types of \sim M6–L2, with the large spread caused by the uncertainties in the IFS data. The CO band-head is present at \sim 1.3 μ m, as CO is the dominant carbon carrier in *M/L*-type atmospheres. Compared to field brown

dwarfs and directly imaged (young super-Jupiter) exoplanets, HIP 75056Ab appears similar to other objects near the deuterium burning limit, such as TYC 8998b (Bohn et al. 2020a), a $14 \pm 3 M_{Jup}$ companion orbiting a Sun-like star. Notably, HIP 75056Ab is among the least massive companions discovered to date near the *M/L* transition. As such, it constitutes a young, hot analog to colder directly imaged companions of similar masses around older stars, and also a low-mass and low-gravity analog to older field brown dwarfs of similar temperature.

4.2. Planet Formation Mechanisms

The most peculiar aspect of HIP 75056Ab is arguably its formation mechanism. The companion's mass ratio of $q \sim 0.01$ is analogous to a $\sim 10^{-} M_{\rm Jup}$ companion/planet around a Sun-like star. A $\sim 20-30^{-} M_{\rm Jup}$ companion at \sim 15–45 au could represent a rare formation via gravitational instabilities within the protoplanetary disk (see Kratter et al. 2010; Wagner et al. 2019; Tokovinin & Moe 2020). Alternatively, HIP 75056Ab might be among the most massive companions formed via core accretion (e.g., Emsenhuber et al. 2020a, 2020b). Such rare examples often provide the most powerful constraints on formation models (e.g., the four super-Jupiter planets around HR 8799 that are difficult to explain with any mechanism; Marois et al. 2008, 2010). Nielsen et al. (2019) and Vigan et al. (2020) observed on the order of 100 stars with masses similar to HIP 75056A and found no companions with $q \sim 0.01$ and $a \sim 10-50$ au, suggesting an occurrence rate $\lesssim 1\%$. The most similar comparisons to HIP75056Ab are likely the several companions to B/A/F stars in Sco-Cen with $q \sim 0.01$ –0.08 and $a \sim 10$ –30 au that were discovered via sparse aperture masking (Hinkley et al. 2015).

Based on HIP 75056b's mass, it seems most likely that HIP 75056Ab formed via gravitational instability (Wagner et al. 2019); however, a core accretion origin cannot be excluded, and thus it is appropriate to consider another diagnostic. The best indicator is perhaps the companion's orbital eccentricity. Bowler et al. (2020) studied the eccentricity distribution of 27 companions spanning a few Jupiter masses to high-mass brown dwarfs between 5 and 100 au. They found that low mass-ratio companions (i.e., those formed predominantly via core accretion) have typically lower eccentricities than high massratio companions, which have a broad peak at $e \sim 0.6-0.9$, similar to the wide-binary population. Thus, if HIP 75056Ab is on a high-eccentricity orbit, this would support the hypothesis that it likely formed via gravitational instability (although see Emsenhuber et al. 2020b, which shows that high-eccentricity companions might also be formed via core accretion).

Our two currently available astrometric measurements (spanning four years) are sufficient to place preliminary constraints on the companion's orbit, which suggests $e \sim 0.5 \pm 0.2$. This is a significant eccentricity compared to other low-mass ratio companions (Bowler et al. 2020), supporting the hypothesis that HIP 75056Ab formed via disk instability (although this does not completely exclude a core accretion origin; see Emsenhuber et al. 2020b). In the coming years, continued astrometric monitoring of HIP 75056Ab will be able to verify and better constrain the orbital eccentricity.

Regardless of formation mechanism, given its mass, HIP 75056Ab likely formed early in the system's lifetime in the Class 0 or I stage when the protoplanetary disk was still massive and embedded in a gaseous envelope (Tychoniec et al. 2020). With a mass accretion rate typical for Class 0/I stars of $\sim 10^{-5} M_{\odot} \text{ yr}^{-1}$, massive disks should be unstable at 30 au (Armitage 2019). Such early planet formation could lead to an observable signature in the C/O ratio of its atmosphere as compared to field brown dwarfs and giant planets. van 't Hoff et al. (2020) studied the temperature structures in embedded disks and found that Class 0 disks are warm, with no CO ice frozen out at all and H₂O ice frozen out only at radii of \geq 80–100 au. By the Class I stage the disks cool, moving the water snow line further in (≤ 30 au), while allowing CO to freeze out beyond HIP 75056Ab's observed location. If HIP 75056Ab formed in the Class 0/I stage, then it likely did so in the presence of CO in the gas phase and with a decreasing amount of gaseous H₂O present with time. Therefore, observing a low C/O ratio in its atmosphere may imply an earlier period of runaway gas accretion.

4.3. Images of Companions at Small Separations

HIP 75056Ab is among several substellar companions that have been directly imaged at very small angular separations (e.g., Strampelli et al. 2020). β Pictoris b (Lagrange et al. 2010; Wang et al. 2016), PDS 70 c (Haffert et al. 2019), and HD 206893B (Milli et al. 2017) have been imaged interior to 0."3. HD 984B (Meshkat et al. 2015) and PDS 70b (Keppler et al. 2018; Wagner et al. 2018b) have been imaged at ~0."2. The images of these companions, including HIP 75056Ab as a notable example at 0."125, showcase the trend of extreme adaptive optics systems (e.g., Macintosh et al. 2018; Beuzit et al. 2019) progressing toward imaging companions at smaller angular separations. These separations open interesting possibilities, as an Earth-like planet orbiting in the habitable zone of a Sun-like star at 10 pc would appear at an angular separation of ~0."1.

5. Summary and Conclusions

We observed HIP 75056A, an A2V star in the Scorpius– Centaurus OB2 association, with VLT/SPHERE in 2015 and 2019. We detected a companion candidate, HIP 75056Ab, at a small projected separation (0."125–0."15) and a contrast of $\Delta K1 = 6.8 \pm 0.1$ with respect to the primary star.

We established that HIP 75056Ab is co-moving to the southwest along with HIP 75056, and that the object's additional velocity to the southwest is consistent with orbital motion for a semimajor axis of 30 ± 15 au.

We converted HIP 75056Ab's photometric measurements into mass estimates, and obtained consistent results for each photometric band. The combined probability distribution suggests a mass of \sim 20–30 $M_{\rm Jup}$.

We compared HIP 75056Ab's $0.95-2.25 \mu m$ spectral energy distribution and photometric measurements to young brown dwarfs and directly imaged planets. We found that HIP 75056Ab is consistent with a spectral type of \sim M6–L2, and a temperature of 2000–2600 K. HIP 75056Ab is among the least massive known companions near the *M/L* transition, making it a useful object for comparative atmospheric studies.

We discussed possible formation mechanisms for HIP 75056Ab, and found that the companion likely formed via gravitational instability, although formation of the companion via core accretion cannot be excluded. Future astrometric measurements of HIP 75056Ab will be able to place better

constraints on its orbital parameters—in particular its eccentricity, which will help to verify this hypothesis.

Finally, HIP 75056Ab's detection at 0."125 represents a milestone in detecting low-mass companions at separations analogous to the habitable zones of Sun-like stars within 10 pc.

The authors acknowledge and thank Kaitlin Kratter and Maxwell Moe for useful conversations regarding the plausible formation scenarios. Support for this work was provided by NASA through the NASA Hubble Fellowship grant HST-HF2-51472.001-A awarded by the Space Telescope Science Institute, which is operated by the Association of Universities for Research in Astronomy, Incorporated, under NASA contract NAS5-26555. The results reported herein benefited from collaborations and/or information exchange within NASA's Nexus for Exoplanet System Science (NExSS) research coordination network sponsored by NASA's Science Mission Directorate.

ORCID iDs

Kevin Wagner thttps://orcid.org/0000-0002-4309-6343 Dániel Apai thttps://orcid.org/0000-0003-3714-5855 Markus Kasper thttps://orcid.org/0000-0002-8425-6606 Massimo Robberto thttps://orcid.org/0000-0002-9573-3199 Thayne Currie thttps://orcid.org/0000-0002-7405-3119

References

- Allard, F., Homeier, D., & Freytag, B. 2012, RSPTA, 370, 2765
- Apai, D., Kasper, M., Skemer, A., et al. 2016, ApJ, 820, 40
- Armitage, P. J. 2019, SAAS, 45, 1
- Baraffe, I., Chabrier, G., Allard, F., et al. 2003, in IAU Symp. 211, Brown Dwarfs, ed. E. Martín (San Francisco, CA: ASP), 41
- Beuzit, J.-L., Vigan, A., Mouillet, D., et al. 2019, A&A, 631, A155
- Blunt, S., Nielsen, E. L., De Rosa, R. J., et al. 2017, AJ, 153, 229
- Blunt, S., Wang, J. J., Angelo, I., et al. 2020, AJ, 159, 89
- Bohn, A. J., Kenworthy, M. A., Ginski, C., et al. 2020a, MNRAS, 492, 431
- Bohn, A. J., Kenworthy, M. A., Ginski, C., et al. 2020b, ApJL, 898, L16
- Boss, A. P. 1997, Sci, 276, 1836
- Bottom, M., Ruane, G., & Mawet, D. 2017, RNAAS, 1, 30
- Bowler, B. P. 2016, PASP, 128, 102001
- Bowler, B. P., Blunt, S. C., & Nielsen, E. L. 2020, AJ, 159, 63
- Bowler, B. P., Liu, M. C., Mawet, D., et al. 2017, AJ, 153, 18
- Chabrier, G., Baraffe, I., Allard, F., et al. 2000, ApJ, 542, 464
- Chauvin, G., Desidera, S., Lagrange, A.-M., et al. 2000, ApJ, 542, 404 Chauvin, G., Desidera, S., Lagrange, A.-M., et al. 2017, A&A, 605, L9
- Chauvin, G., Lagrange, A.-M., Dumas, C., et al. 2007, A&A, 438, L25
- Claudi, R. U., Turatto, M., Gratton, R. G., et al. 2008, Proc. SPIE, 7014, 70143E
- Currie, T., Burrows, A., Itoh, Y., et al. 2011, ApJ, 729, 128
- Cutri, R. M., Skrutskie, M. F., van Dyk, S., et al. 2003, yCat, 2, 246
- de Zeeuw, P. T., Hoogerwerf, R., de Bruijne, J. H. J., et al. 1999, AJ, 117, 354
- Dupuy, T. J., & Kraus, A. L. 2013, Sci, 341, 1492
- Emsenhuber, A., Mordasini, C., Burn, R., et al. 2020a, arXiv:2007.05561

- Emsenhuber, A., Mordasini, C., Burn, R., et al. 2020b, arXiv:2007.05562
- Forgan, D. H., Hall, C., Meru, F., et al. 2018, MNRAS, 474, 5036
- Gagné, J., Mamajek, E. E., Malo, L., et al. 2018, ApJ, 856, 23
- Gaia Collaboration, Brown, A. G. A., Vallenari, A., et al. 2018, A&A, 616, A1
- Gibbs, A., Wagner, K., Apai, D., et al. 2019, AJ, 157, 39
- Golimowski, D. A., Leggett, S. K., Marley, M. S., et al. 2004, AJ, 127, 3516
- Haffert, S. Y., Bohn, A. J., de Boer, J., et al. 2019, NatAs, 3, 749
- Hinkley, S., Kraus, A. L., Ireland, M. J., et al. 2015, ApJL, 806, L9 Holman, M. J., & Wiegert, P. A. 1999, AJ, 117, 621
- Janson, M., Asensio-Torres, R., André, D., et al. 2019, A&A, 626, A99
- Kasper, M., Apai, D., Wagner, K., et al. 2015, ApJL, 812, L33
- Keppler, M., Benisty, M., Müller, A., et al. 2018, A&A, 617, A44
- Kouvenhoven, M. B. N., Brown, A. G. A., Portegies Zwart, S. F., et al. 2007, A&A, 474, 77
- Kouwenhoven, M. B. N., Brown, A. G. A., Zinnecker, H., et al. 2005, A&A, 430, 137
- Kratter, K. M., Murray-Clay, R. A., & Youdin, A. N. 2010, ApJ, 710, 1375
- Kurucz, R. L. 1979, ApJS, 40, 1
- Kuzuhara, M., Tamura, M., Kudo, T., et al. 2013, ApJ, 774, 11
- Lagrange, A.-M., Bonnefoy, M., Chauvin, G., et al. 2010, Sci, 329, 57
- Macintosh, B., Chilcote, J. K., Bailey, V. P., et al. 2018, Proc. SPIE, 10703, 107030K
- Macintosh, B., Graham, J. R., Barman, T., et al. 2015, Sci, 350, 64 Madhusudhan, N. 2019, ARA&A, 57, 617
- Madhusudhan, N. Burrows, A., & Currie, T. 2011, ApJ, 737, 34
- Madulusuullali, N., Bullows, A., & Culle, 1. 2011, $A\mu$, 757, 54
- Maire, A.-L., Langlois, M., Dohlen, K., et al. 2016, Proc. SPIE, 9908, 990834 Tychoniec, Ł., Manara, C. F., Rosotti, G. P., et al. 2020, A&A, 640, A19
- Manjavacas, E., Apai, D., Zhou, Y., et al. 2019, AJ, 157, 101
- Manjavacas, E., Lodieu, N., Béjar, V. J. S., et al. 2020, MNRAS, 491, 5925
- Marleau, G.-D., Mordasini, C., & Kuiper, R. 2019, ApJ, 881, 144
- Marois, C., Lafrenière, D., Doyon, R., et al. 2006, ApJ, 641, 556
- Marois, C., Macintosh, B., Barman, T., et al. 2008, Sci, 322, 1348
- Marois, C., Zuckerman, B., Konopacky, Q. M., et al. 2010, Natur, 468, 1080
- Mawet, D., Milli, J., Wahhaj, Z., et al. 2014, ApJ, 792, 97
- Meshkat, T., Bonnefoy, M., Mamajek, E. E., et al. 2015, MNRAS, 453, 2378
- Milli, J., Hibon, P., Christiaens, V., et al. 2017, A&A, 597, L2
- Mordasini, C., Alibert, Y., Klahr, H., et al. 2012, A&A, 547, A111
- Mordasini, C., Marleau, G.-D., & Mollière, P. 2017, A&A, 608, A72
- Nielsen, E. L., De Rosa, R. J., Macintosh, B., et al. 2019, AJ, 158, 13
- Pecaut, M. J., & Mamajek, E. E. 2016, MNRAS, 461, 794
- Pollack, J. B., Hubickyj, O., Bodenheimer, P., et al. 1996, Icar, 124, 62 Schlaufman, K. C. 2018, ApJ, 853, 37
- Sing, D. K., Fortney, J. J., Nikolov, N., et al. 2016, Natur, 529, 59
- Skemer, A. J., Close, L. M., Szűcs, L., et al. 2011, ApJ, 732, 107
- Skemer, A. J., Hinz, P. M., Esposito, S., et al. 2012, ApJ, 753, 14
- Soummer, R., Pueyo, L., & Larkin, J. 2012, ApJL, 755, L28
- Spiegel, D. S., & Burrows, A. 2012, ApJ, 745, 174
- Strampelli, G. M., Aguilar, J., Pueyo, L., et al. 2020, ApJ, 896, 81
- Todorov, K., Luhman, K. L., & McLeod, K. K. 2010, ApJL, 714, L84
- Tokovinin, A., & Moe, M. 2020, MNRAS, 491, 5158
- van 't Hoff, M. L. R., Harsono, D., Tobin, J. J., et al. 2020, arXiv:2008.08106
- Vigan, A., Fontanive, C., Meyer, M., et al. 2020, arXiv:2007.06573
- Vigan, A., Langlois, M., Martinez, P., et al. 2012, Proc. SPIE, 8446, 844699
- Wagner, K., Apai, D., & Kratter, K. M. 2019, ApJ, 877, 46
- Wagner, K., Dong, R., Sheehan, P., et al. 2018a, ApJ, 854, 130
- Wagner, K., Follete, K. B., Close, L. M., et al. 2018b, ApJL, 863, L8
- Wang, J. J., Graham, J. R., Pueyo, L., et al. 2016, AJ, 152, 97
- Winters, J. G., Henry, T. J., Lurie, J. C., et al. 2015, AJ, 149, 5